

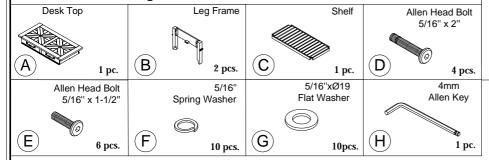
email: <u>info@riverside-furniture.com</u>

Bradford Occasional Table Assembly Instructions

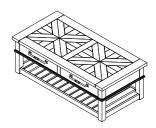
Warning:

- Be sure to check all packing material carefully for small parts, which may have come loose inside the carton during shipment.
- To prevent possible scratches and damage, this furniture MUST BE ASSEMBLED BY TWO PEOPLE on a soft surface such as a blanket or carpet.

Components and Hardware List

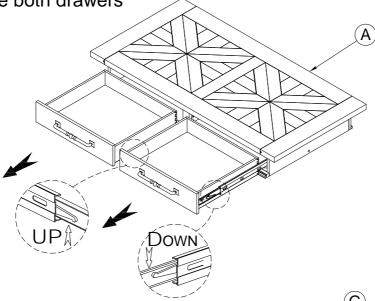


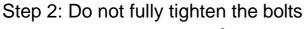
Made in Viet Nam

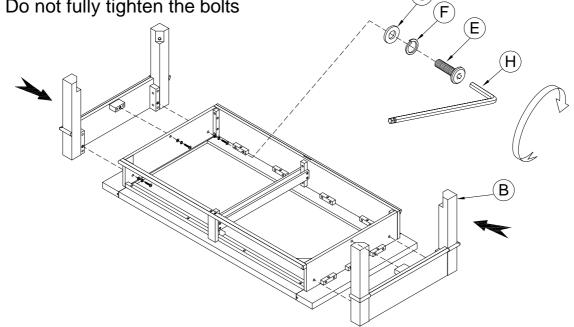


46602 Rectangle Cocktail Table











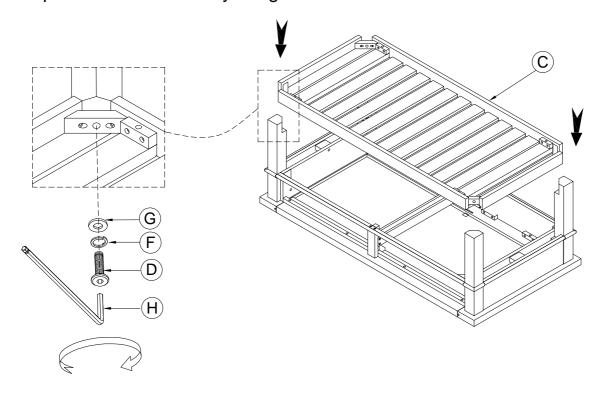
Bradford Occasional Table Assembly Instructions

Page 2 of 2

Made in Viet Nam

Rectangle Cocktail Table

Step 3: Use the Allen Key to tighten all bolts



Step 4: Install both drawers

